Using PDF Express

To use PDF Express, first go to the web page:

1) www.pdf-express.org

	The world's leading profession for the advancement of techno	
About Us Membership P	ublications Conferences Standa	rds Careers Education Volunteers Societies Geographic Activities
EEE POFFSS®	IEEE PDF eXpress [®] New Users - Click he Conference ID: Email Address:	
	Password:	Forget your pageword?
» Contact Us		Forgot your password?
» Login Assistance		
»> Login		
IEEE Home Sitemap Searc	ch Privacy & Security Terms & Co	anditions
If you would like to contact the IEEE PD © Copyright 2018, IEEE. Terms & Co (Hoat Webmaster) Home URL: https://www.pdf-express.or (Modified:19-Mar-2013)		
2) Click "New Us	sers" link, where you v	vill go to the registration page:
VIEEE	The world's leading profession for the advancement of techno	
	IEEE PDF eXpress®	Account Setup
PERFECTION		Xpress® Conference ID provided by your Conference Publication nd choose a password for your account. Valid characters for password 9
	Conference ID:	59620X
» Using IEEE PDF eXpress®	Email Address:	author@ieee.org
» Contact Us	Confirm Email Address:	author@ieee.org
Solution Login Solution Login Solution	Choose a Password:	•••••••••••
		Submit
	h Privacy & Security Terms & Co	
If you would like to contact the IEEE PD © Copyright 2018, IEEE. Terms & Co (Host Webmaster) Home URL: https://www.pdf-express.org (Modified:19-Mar-2013)	G.	ress® Webmaster

The conference ID is 592620X.

Enter YOUR email address (twice) and then choose and enter a password. Click on the Submit button to register.

3) You will get a confirmation email, at the email account used on registration page at some point:

Dear Author,

An account has been created for you in IEEE PDF eXpress Plus.

Here is your login information:

Conference ID: 59620X Email address: author@ieee.org Password: ******

Login at the Main Page: https://www.pdf-express.org/plus

Keep this email for future reference.

Thank you for using IEEE PDF eXpress Plus!

For guidance in creating IEEE Xplore-compliant PDFs, visit our online FAQ

4) You will then go to Title Status Page. Click on "Create New Title" button.

About Us Membership F	Publications	Conferences	Standards	Careers	Education	Volunteers	Societies	Geographic Activitie
	Hom	e - Title St	tatus					
DFeXpress PLUS	Welco	me						Logoff
		gin, click on th	e "Create Ne	ew Title" b	utton. You c	an convert 2	0 source fil	es and check 10 PDF fi
ogoff			to correct a			d grammatic e to view the PI		fore using this service.
ome - Title Status			(Cli			to change the t		
ome - Title Status sing IEEE PDF eXpress®		Paper				to change the t	able sort)	19 62
sing IEEE PDF eXpress®		Paper ID		ck on the co	lumn heading	to change the t Paj		1146
sing IEEE PDF eXpress® reparing Source Files				ck on the co		to change the t Paj	able sort)	100
	Error = P		Type Not Auto email for addi	No tit	lumn heading les have bee wersion will be nation	to change the t Paj en created.	able sort) per Title t business da	ny

5) Enter the title of your paper and click on the "Submit File for Checking or Converting" button.

About Us Membership	Publications	Conferences	Standards	Careers	Education	Volunteers	Societies	Geographic Activitie
		1						
	Che	ck or Conv	vert					
DFeXpress PLUS	_		F	Paper Inf	ormation			
PLUS								
	Enter	Title Info:						
goff	Clust	erin <mark>g i</mark> n dat	ta streams	using a	sliding wi	indow <mark>appro</mark>	ach	
ome - Title Status								
sing IEEE PDF eXpress®								
eparing Source Files								
e PDF Check Report	Submit	File for Checki	ng or Conver	ting				
Qs			-					
		n to Home - Ti						

6) You will then go to the File Upload page where you can click on the Browse Button to locate your paper on your computer. Click the "Upload File" button.

🖻 🖅 🥥 Webex Enterprise Site	Contact – HD SATELLITE	IEEE PDF eXpress®	× Contact Us Self Service	🕺 data mining stream paper v	+	\sim		-	٥	×
\leftarrow \rightarrow \circlearrowright \textcircled{a} https://	//www.pdf-express.org/upload.asp	?fpID=5711795&AllowSrc=Tri	rue&AllowPS=True&AllowPDF=True⋐	Type=Source	0	☆	t≡ l.	ß	+	
ע נע ע נע ע נע ע נע ע נע ע נע ע נע ע נ	About Us Membership Publica	world's leading professio he advancement of techn ations Conferences Stand Upload File ile Name: D.\Temp\Bin Bin\ICTAS B Upload File	tology and provide the formation of the provide the providet t	Using IEEE PDF						
💷 A 🛱 🧿 🧔	2 🗟 💁 🗟	2 🚺 🛷		я	ρ,	^ ↓୬)	¥ 🧕	い 日本 106:06 日本 106:06		Ş

7) After uploading, you will go to this screen

			technology							
About Us Membership	Publications	ublications Conferences Standards Careers Education Volunteers Societies						Geographic Activities		
PDFeXpress PLUS	• If you This P an em	submitted a file DF will also be ail confirming r	e for conver available th eceipt of yo	rough you our source	r account. II file or archiv	n addition, yo ve.	ou will recei			
ogoff	requir	submitted a PD ements for PDF e an email conf	. The result	s will be s ipt of you	ent via emai • PDF.					
	5			File D						
Home - Title Status										
			e: ICTAS20	024_pape	_90.pdf					
Using IEEE PDF eXpress®		Filenam Size in byte		024_pape	r_90.pdf					
Using IEEE PDF eXpress®			s: 508427		r_90.pdf					
Using IEEE PDF eXpress® Preparing Source Files The PDF Check Report FAQs		Size in byte Content Typ	s: 508427 e: applicati	on/pdf		5. 4. 44				
Home - Title Status Using IEEE PDF eXpress® Preparing Source Files The PDF Check Report FAQs IEEE PDF eXpress® Support NEW Article Templates	If you	Size in byte	s: 508427 e: applicati	on/pdf		echnical Supp	port.			

8) You first will receive an email confirming that the file was received Dear Author,

PDF eXpress Plus has received your file:

Filename: ICTAS2024_paper_90.pdf Title: Clustering in data streams using a sliding window approach

Paper ID: 5711795 Received: 6 December 2023 08:20 -0800 GMT

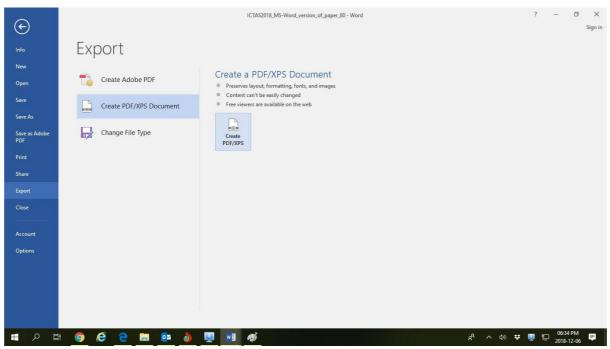
If you submitted a PDF: PDF eXpress Plus will compare your PDF to the latest IEEE Xplore requirements. You will receive another email when your PDF has been checked.

If you submitted source file(s): PDF eXpress Plus will convert your source file(s) to PDF in accordance with the latest IEEE Xplore requirements. Check your PDF eXpress Plus account and click "Refresh File Status" to see the result.

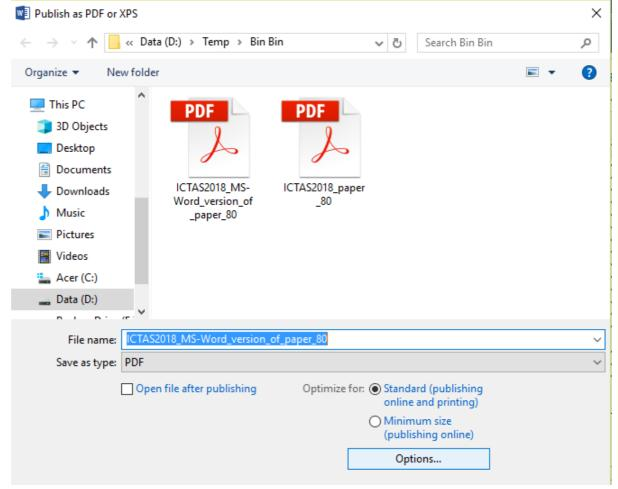
Thank you for using PDF eXpress Plus!

9) After you will receive an email stating whether or not your paper passed PDF Express or not.

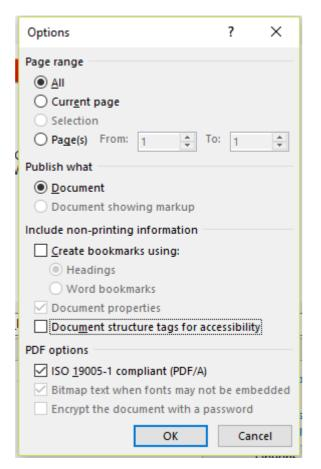
Tips for Converting MS-Word Paper to PDF



Open your MS-Word paper file, click on File tab; click on the Export Menu; select "Create PDF/XPS Document" and click on the "Create PDF/XPS" button. You will then go to the following pop-up box and click on the "Options" button:



In the Options pop-up button:



Make sure that ONLY the "ISO 19005-1 compliant (PDF/A)" box is checked and then click the "OK" button. The MS-Word document will be formatted to PDF.